Quarterly
Trends Report
January 2024

KILLIK&Co



Quarterly Trends Report > Exhibit 1: MSCI World Index, Total Return

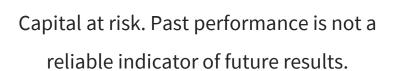
Following a rally in the fourth quarter, global equity markets produced strong returns in 2023...



Capital at risk. Past performance is not a reliable indicator of future results.

Dec-18 Jun-19 Dec-19 Jun-20 Dec-20 Jun-21 Dec-21 Jun-22 Dec-22 Jun-23 Dec-23

...as inflation pulled back from its mid-2022 high...





Quarterly Trends Report > Exhibit 3: Number of rate cuts in 2024 implied by the futures market

... and markets priced in interest rate cuts from the world's major central banks.

UK US Eurozone

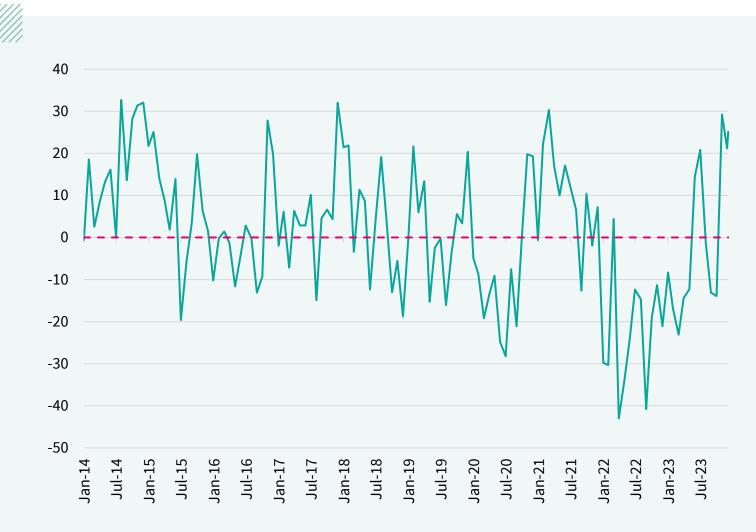
Capital at risk. Past performance is not a reliable indicator of future results.

Quarterly Trends Report > Exhibit 4: The American Association of Individual Investors (AAII) Bull Bear Spread

As we begin 2024, investor sentiment has improved...

The AAII Sentiment Survey polls retail investors on where they believe the market is headed in the next six months. Investors are grouped into three categories: those that are bullish, those that are bearish, and those that are neutral. The spread in this chart is the result of subtracting the percentage of bearish investors from the percentage of bullish investors.

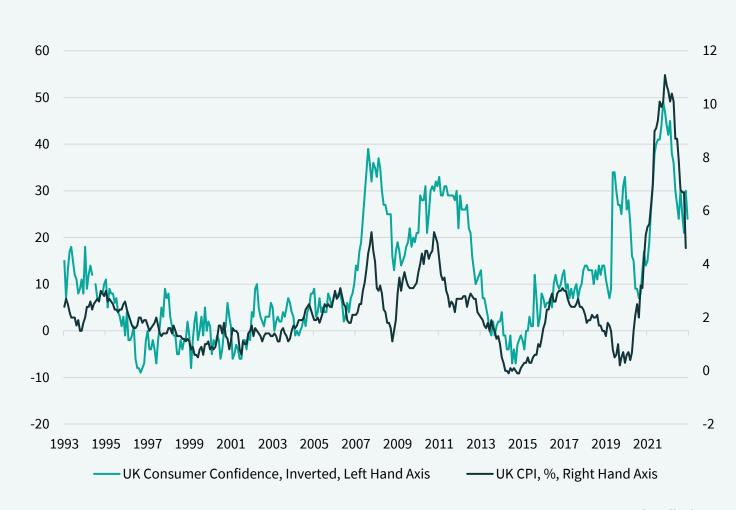
Capital at risk. Past performance is not a reliable indicator of future results.



Quarterly Trends Report > Exhibit 5: UK Consumer Confidence (Inverted) v. CPI Inflation

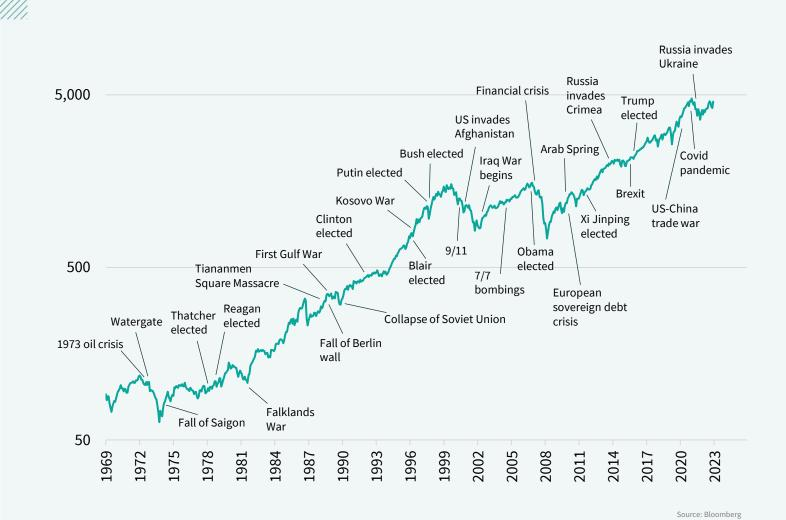
...as has consumer confidence, which has been negatively correlated to inflation.

Capital at risk. Past performance is not a reliable indicator of future results.



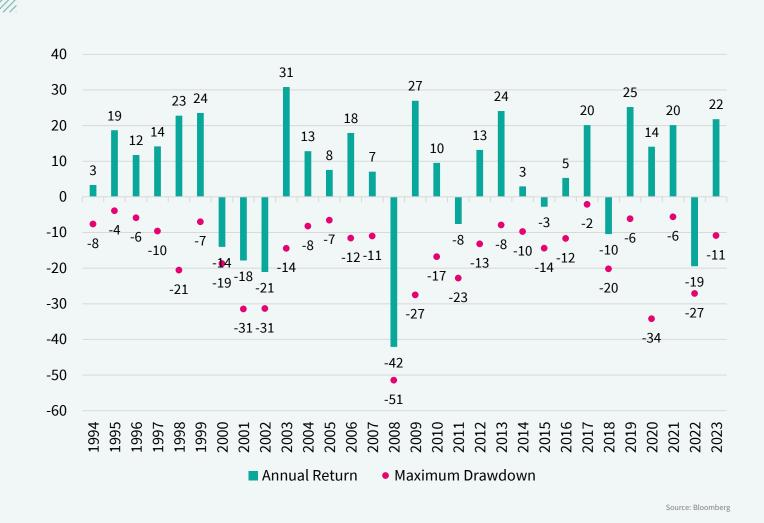
Politics and geopolitics represent perhaps the greatest risks to the market in 2024. Approximately 50% of the world's adult population are set to vote in elections, but, historically, such events have not significantly impacted long-term equity market returns.

Capital at risk. Past performance is not a reliable indicator of future results.

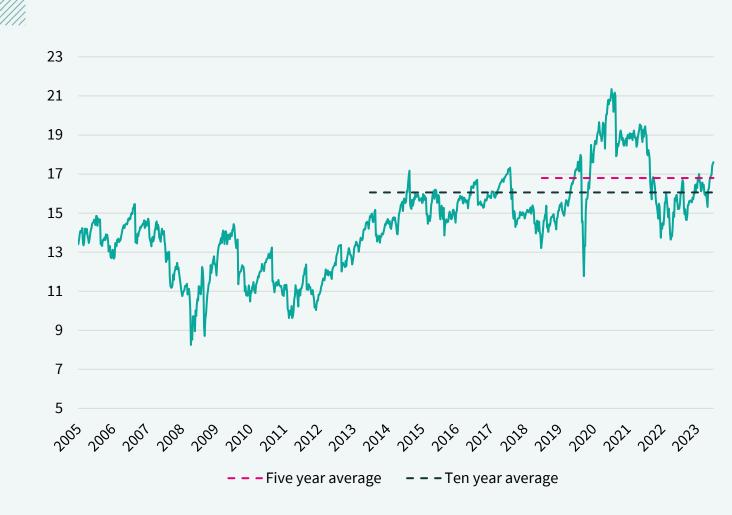


And, although there are periods of weakness in almost every year, long term investors have been rewarded for staying the course.

Capital at risk. Past performance is not a reliable indicator of future results.



Equity market valuations are above the average of the last five and ten years. Excluding elevated valuations on certain megacap stocks, the market's price to earnings ratio is more than two turns lower.



Capital at risk. Past performance is not a reliable indicator of future results.

KILLIK & Co

Save | Plan | Invest

Disclaimer

Nothing in this presentation should be construed as investment advice, or as comment on the suitability of any investment or investment service. Prospective investors should take advice from a professional adviser before making any investment decisions. There are risks with almost every investment that you may not get back the original capital invested. The value of your investments may fall as well as rise and the past performance of investments is not a guide to future performance. Killik & Co is a trading name of Killik & Co LLP, a limited liability partnership authorised and regulated by the Financial Conduct Authority and a member of the London Stock Exchange. Registered in England and Wales No. OC325132 Registered office: 46 Grosvenor Street, London, W1K 3HN.